

May 18, 2018

The Secretary, Listing Department BSE Limited Phiroze Jeejeebhoy Towers C/1 Dalal Street Mumbai 400 001 Scrip Code: **500770**  The Manager, Listing Department
National Stock Exchange of India Ltd
Exchange Plaza, 5<sup>th</sup> Floor, Plot No.
G Block, Bandra-Kurla Complex
Bandra (E)
Mumbai 400 051
Symbol: TATACHEM

Dear Sir/Madam,

Sub: Submission of presentation made to Analysts/Investors

Please find enclosed herewith the presentation to be made to analysts/investors on the results for the quarter and financial year ended March 31, 2018 for the analysts/investors call to be held on May 18, 2018.

The presentation is being submitted in compliance with Regulation 30(6) of the Securities and Exchange Board of India (Listing Obligations and Disclosure Requirements) Regulations, 2015.

This is for your records.

Thanking you,

Yours faithfully,

For Tata Chemicals Limited

Raiivehandan

General Counsel & Company Secretary

Encl: As above



# Leimagine

Analyst / Investors Communication on Financial results for the period O4 and 12 Months ended 31st March 2018

**Dated: 18th May 2018** 



#### **Safe Harbour Statement**

"This Presentation, except for the historical information, may contain statements, including the words or phrases such as 'expects, anticipates, intends, will, would, undertakes, aims, estimates, contemplates, seeks to, objective, goal, projects, should' and similar expressions or variations of these expressions or negatives of these terms indicating future performance or results, financial or otherwise of Tata Chemicals Limited, its direct and indirect subsidiaries and its associates. Actual results might differ substantially or materially from those expressed or implied. Important factors that could make a difference to the Company's operations include, among others, economic conditions affecting demand / supply, price conditions in the domestic and overseas markets in which the Company operates, changes in Government policies and regulations, tax laws, and other statutes and incidental factors. You are urged to view all statements contained herein with caution. Tata Chemicals Limited does not undertake any obligation to update or revise forward look statements, whether as a result of new information, future events or otherwise"



# **Key Highlights - Continuing Operations**

#### Q4 Mar 18 vs. Q4 Mar 17

- ❖ Consolidated Revenue down by Rs 37 Cr to Rs 2,555 Cr (↓ 1 % as compared to Q4 FY2017)
- ❖ Standalone Revenue **down** by Rs 21 Cr to Rs 918 Cr (↓ 2 % as compared to Q4 FY2017)
- ❖ Consolidated Net Profit up by Rs 67 Cr to Rs 356 Cr (↑ 23 % as compared to Q4 FY2017)
- Standalone Net profit **up** by Rs 69 Cr to Rs 175 Cr (1 65 % as compared to Q4 FY2017)
- Consolidated Net Debt down from Rs 5,573 cr in Mar 17 to Rs 1,860 cr (↓ by Rs 3,713 Cr)
- Exceptional Gain of Rs 1,279 Cr on account of sale of Urea and Customised Fertiliser operations, which got consummated on 12<sup>th</sup> Jan 2018
- Phosphatic Fertiliser Business classified as Discontinued Operations



# **Key Highlights - Continuing Operations**

#### YTD Mar 18 vs. YTD Mar 17

- ❖ Standalone Revenue **down** by Rs 313 Cr to Rs 3,524 Cr (↓ 8 % as compared to FY2017)
- ❖ Consolidated Net Profit up by Rs 439 Cr to Rs 1,560 Cr (↑ 39 % as compared to FY2017)
- ❖ Standalone Net profit **up** by Rs 45 Cr to Rs 624 Cr (↑ 8 % as compared to FY2017)
- On a Standalone basis, the Company is "Net Debt Free"
- The Board of Directors has recommended a dividend of **Rs. 11 per share** and a special dividend of **Rs. 11 per share** to reflect the sale of the Fertiliser Business, aggregating to **Rs. 22 per share** (subject to approved by Shareholders at AGM)
- Phosphatic Fertiliser Business classified as Discontinued Operations



## **Key Events and Outcomes**

# Highest ever Production & Sales

Sodium Bicarbonate (India) & Salt (India)

# Launch of value added products

- Medicarb (Branded pharma grade Sodium Bicarbonate)
- Multi Grain Khichadi Mix
- Variants in Spices

**2<sup>nd</sup> Highest Production**Soda Ash (India)

# Urea Transaction Completed

Total Consideration of Rs 2,628 Cr with pre tax profit on sale assets Rs 1,279 Cr

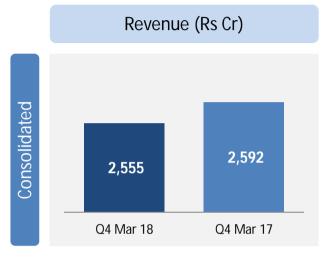
# Exited Fertiliser Business

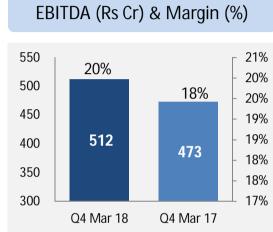
Signed BTA with IRC
Agrochemicals for transfer of
Phosphatic Fertiliser business for
Rs. 375 Cr

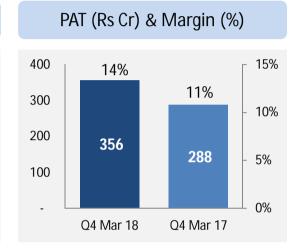
On a Standalone basis, as on 31st March 2018, your company is "Net Debt Free"



## **Key Financials – Quarter ended 31st March 2018**









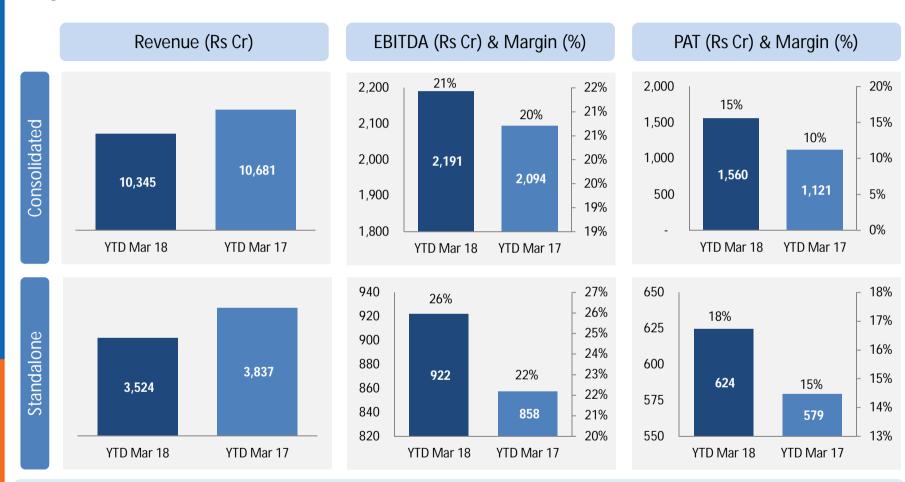




<sup>\*</sup> Above Financials are for Continuing Operations Only.



# **Key Financials – Year ended 31st March 2018**



"Continue to focus on Basic Chemicals; grow Specialty Chemicals and Consumer Products Business"



# **Key Financials – Business Highlights**

#### Consolidated

- TATA Chemicals North America (TCNA) continue to perform better on the back of improved production and sales volumes, along with better utilisation and efficiency.
  - One-off impacts at TCNA includes:
    - Actuarial gain on changes to Post Retiral Medical Plans
    - Repeal of AMT in recent US tax legislation changes
- TATA Chemicals Europe (TCE) performance back on track after one off impact in Q1 i.e. Lostock fire incidence impacting overall profitability.
- TATA Chemicals Magadi (TCML) operation on track with higher sales volumes, better operational efficiency and sales realisation.
- Rallis continues to delivers with higher volumes despite aggressive market conditions. Metahelix performed better with higher volumes.

#### **Standalone**

- India Chemicals business continues to perform with healthy margins due to improved operational efficiencies despite stiff completion and higher input price.
- Tata Salt recorded highest ever production and sales volumes. Other products impacted due to lower volumes.
- Urea transaction consummated on 12<sup>th</sup> Jan 2018.
   Profit of Rs. 1,279 Cr reported as exceptional item.
- Phosphatic fertiliser businesses has been classified as Discontinued operations.
- Outstanding Gross Subsidy receivable as at 31<sup>st</sup>
   Mar 18 at Rs 859 Cr vs. Rs 1,524 Cr as on 31<sup>st</sup> Dec
   17)





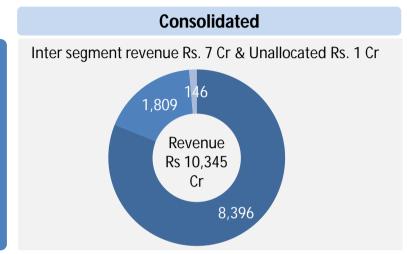
**Key Financials – Balance Sheet** 

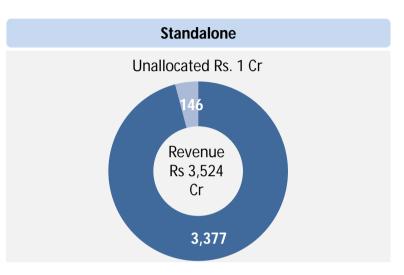
	Conso	lidated	Standalone			
(Rs Cr)	31-Mar-18	31-Mar-17	31-Mar-18	31-Mar-17		
ASSETS						
Non - Current Assets	16,839	16,236	8,484	8,328		
Current Assets						
Inventories	1,462	1,386	451	612		
Trade Receivables	1,308	2,092	140	1,032		
Cash and Cash Equivalent	3,946	1,451	3,303	1,097		
Others Current Assets	1,225	906	710	197		
Assets Classified as held for Sale	1,098	1,538	1,086	1,533		
Total Assets	25,879	23,610	14,174	12,799		
<b>EQUITY AND LIABILITIES</b>						
Equity & Reserves	11,102	7,908	11,324	8,855		
Non - Controlling Interests	2,717	2,624	-	-		
Non-Current Liabilities						
Borrowings (LT)	5,394	4,361	681	1,088		
Non-Current Liabilities	2,962	3,112	300	294		
Current Liabilities						
Borrowings (ST)	140	721	1	523		
Trade Payables	1,479	1,318	425	512		
Others Current Liabilities	1,535	3,055	893	1,016		
Liabilities associated with assets classified as held for Sale	550	511	550	511		
Total Equities and Liabilities	25,879	23,610	14,174	12,799		



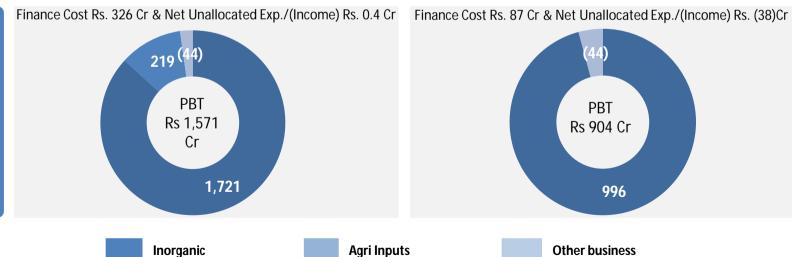
# **Key Financials – Segment Financials**

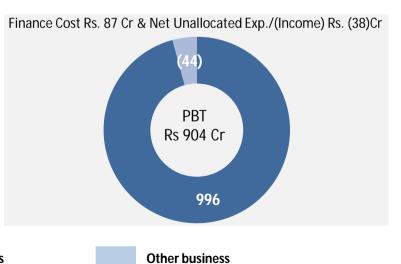














# **Subsidiary Financials**

#### **Quarter Ended Mar18 – Continuing Operations**

Rs Cr	India		US		UK		Africa		Rallis		Consolidated*	
	CY	PY	CY	PY	CY	PY	CY	PY	CY	PY	CY	PY
Revenues	918	939	819	785	368	409	136	106	371	367	2,555	2592
EBITDA	257	162	141	117	78	84	21	14	35	42	512	473
PBT	271	153	68	52	28	49	11	11	25	32	372	346
PAT	175	106	104	13	28	49	11	11	20	31	314	256

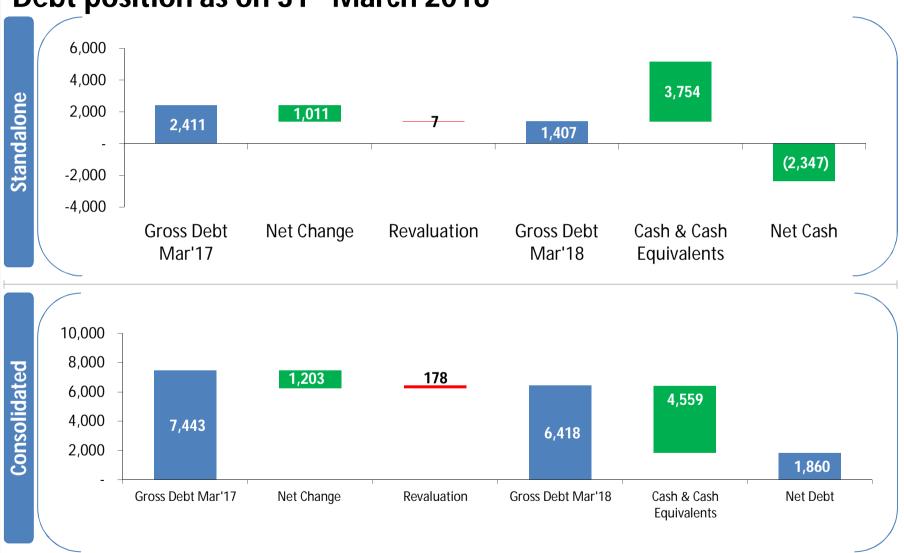
#### **YTD Mar18 – Continuing Operations**

Rs Cr	India		US		UK		Africa		Rallis		Consolidated*	
	CY	PY	CY	PY	CY	PY	CY	PY	CY	PY	CY	PY
Revenues	3,524	3,837	3,257	3,242	1,436	1,615	481	392	1,809	1,768	10,345	10,681
EBITDA	922	858	688	631	218	231	82	34	265	264	2,191	2,094
PBT	904	804	439	348	59	100	38	5	227	380	1,571	1,451
PAT	624	579	527	148	69	101	38	5	168	297	1,291	880

<sup>\*</sup> Include SPV and after consolidation adjustments
- PBT is before exceptional items & Share of profit of Joint Ventures
- PAT is after MI & Share in associate



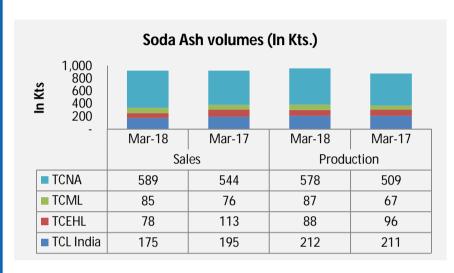
## Debt position as on 31st March 2018

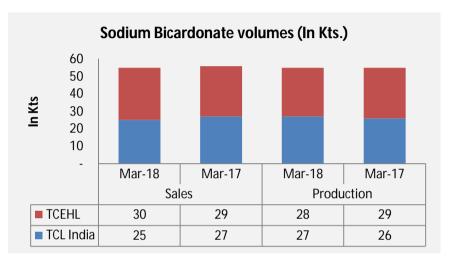


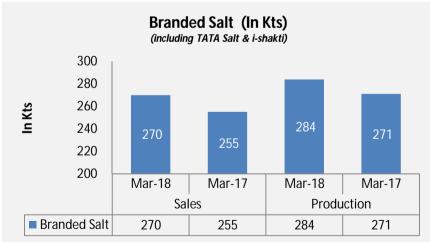
Gross Debt = Long Term Debt + Short Term Debt + Current Maturities

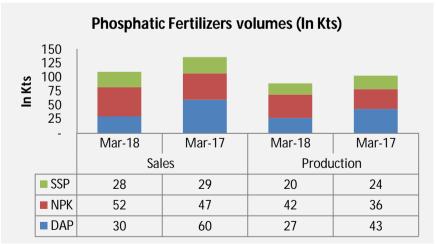


## **Volumes : Q4 – Mar 2018 for Key products**





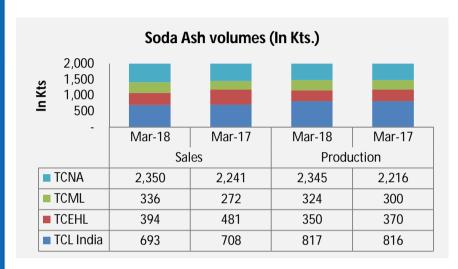


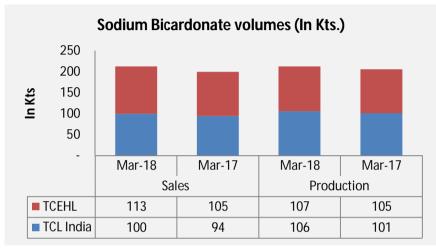


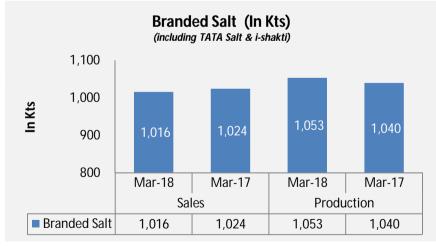


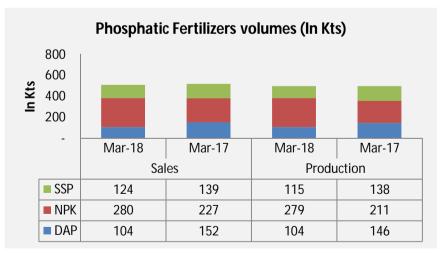


# **Volumes : YTD March 2018 for Key products**





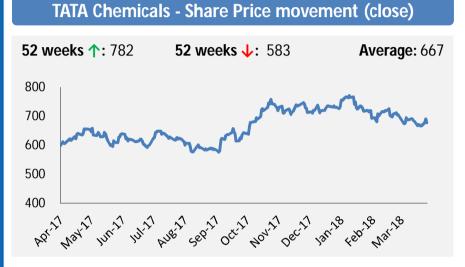






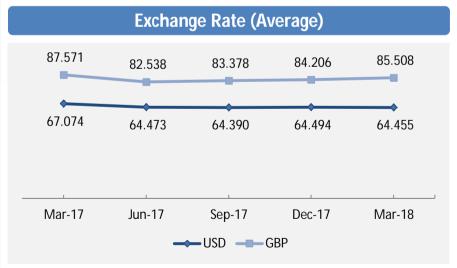
#### **General Information**







**TCL- Market Capitalisation and Nifty 50 Index** 





#### **TATA CHEMICALS**





#### For any question/queries please contact

- & John Mulhall
- Sameer Kulkarni
- 🚨 Keya Muriya
- Gavin Desa
- Suraj Digawalekar

- ⋈ kmuriya@tatachemicals.com
- gavin@cdr-india.com
- suraj@cdr-india.com

- +91 22 6665 8282
- +91 22 6665 7942
- +91 22 6665 7496
- +91 22 6645 1237
- +91 22 6645 1235