

August 7, 2023

The General Manager Corporate Relations Department BSE Limited Phiroze Jeejeebhoy Towers Dalal Street Mumbai – 400 001 <u>Scrip Code</u>: **500770**

The Manager Listing Department National Stock Exchange of India Limited Exchange Plaza Bandra-Kurla Complex, Bandra (E) Mumbai – 400 051 Symbol: **TATACHEM**

Dear Sir / Madam,

Sub: Submission of Analysts/Investors Presentation

Ref: <u>Letters dated July 25, 2023 and August 2, 2023 informing about Analysts/Investors</u> <u>Call</u>

Further to our referred letters, please find enclosed the presentation to be made to Analysts/ Investors on the Audited Standalone and Unaudited Consolidated financial results for the quarter ended June 30, 2023 during the Analysts/Investors call to be held on Tuesday, August 8, 2023.

The presentation is being submitted in compliance with Regulation 30(6) read with Schedule III Part A Para A of the Securities and Exchange Board of India (Listing Obligations and Disclosure Requirements) Regulations, 2015.

A copy of the presentation is also being uploaded on the Company's website: <u>www.tatachemicals.com</u>

You are requested to take the same on record.

Thanking you,

Yours faithfully, For Tata Chemicals Limited

Rajiv Chandan Chief General Counsel & Company Secretary

Encl.: as above



Bombay House 24 Homi Mody Street Fort Mumbai 400 001 Tel 91 22 6665 8282 Fax 91 22 6665 8143/44 www.tatachemicals.com CIN : L24239MH1939PLC002893

TATA TATA CHEMICALS Investors Communication

Quarter Ended June 2023



Chemistry of Resilience

"This Presentation, except for the historical information, may contain statements, including the words or phrases such as 'expects, anticipates, intends, will, would, undertakes, aims, estimates, contemplates, seeks to, objective, goal, projects, should' and similar expressions or variations of these expressions or negatives of these terms indicating future performance or results, financial or otherwise of Tata Chemicals Limited, its direct and indirect subsidiaries and its associates. Actual results might differ substantially or materially from those expressed or implied. Important factors that could make a difference to the Company's operations include, among others, economic conditions affecting demand / supply, price conditions in the domestic and overseas markets in which the Company operates, changes in Government policies and regulations, tax laws, and other statutes and incidental factors. You are urged to view all statements contained herein with caution. Tata Chemicals Limited does not undertake any obligation to update or revise forward look statements, whether as a result of new information, future events or otherwise."

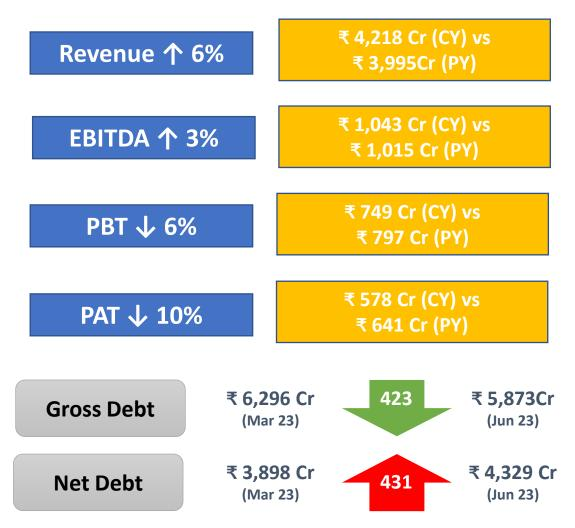
Financial Highlights

Quarter Ended: June 2023



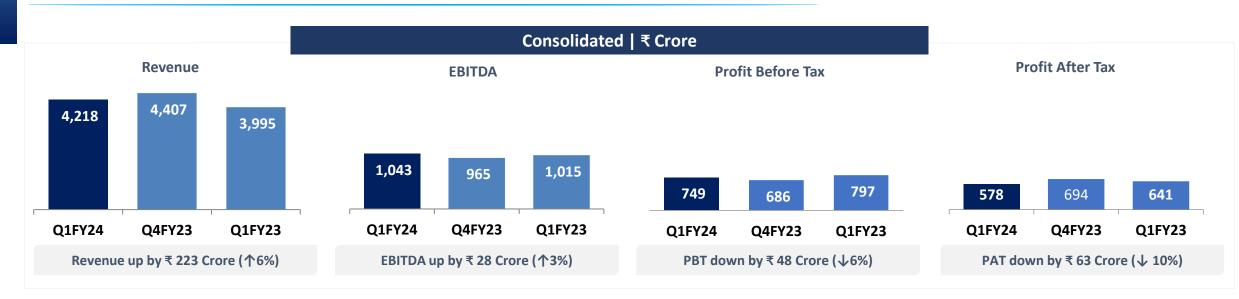
Performance Highlights : Consolidated

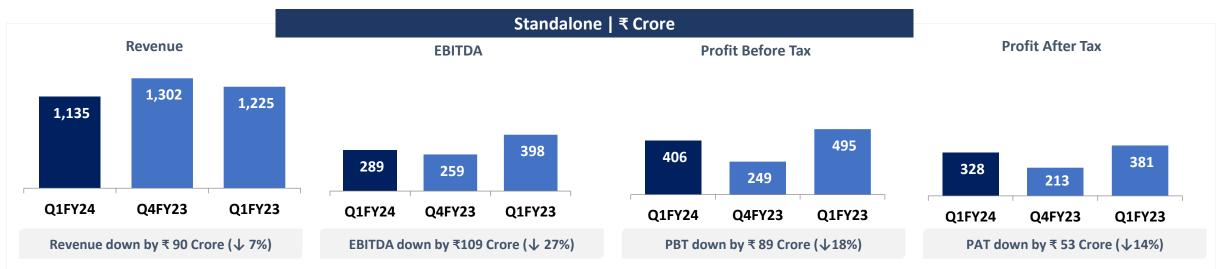
Q1FY24



- Higher revenue on account of better realizations partly impacted by lower volumes (dispatches in India impacted by cyclone Biparjoy for 10 days)
- EBITDA growth driven by higher realizations
- PBT is lower mainly due to higher finance cost
- PAT is lower due to higher taxes in some geographies
- Gross debt lower from US\$ 770 Mn to US\$ 720 Mn due to prepayment of debt of US\$ 95 Mn in overseas units during the year partly offset mainly by higher leases
 - Net debt higher due to usage of cash for dividend, capex, etc

Financial Snapshot for the Quarter Ended June 23

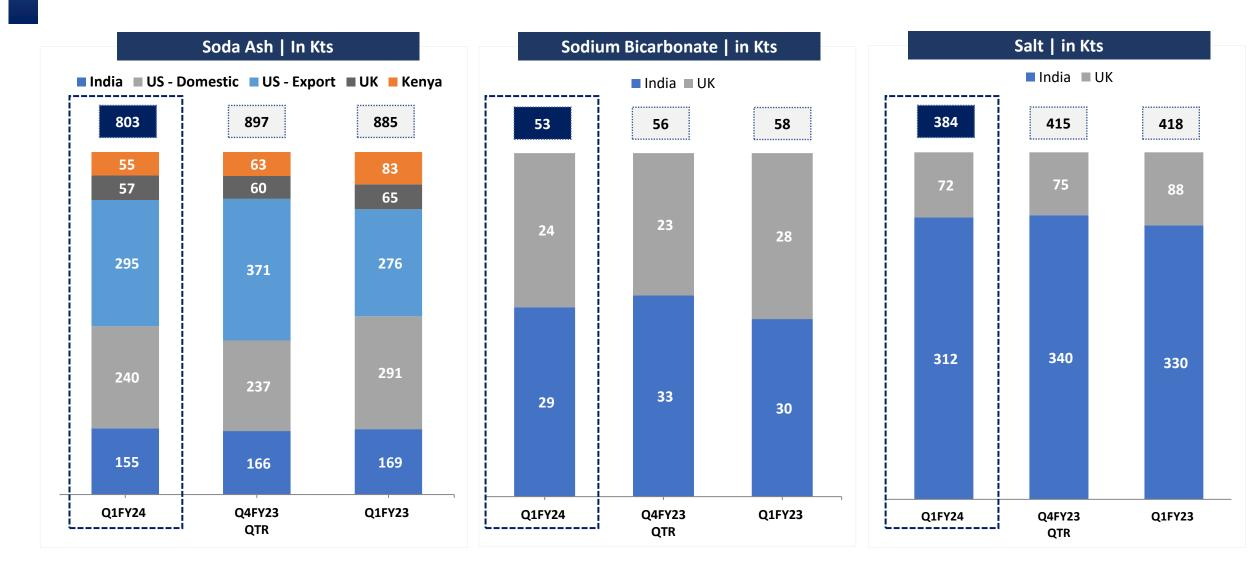




Note: Change is vs PY quarter PBT & PAT includes continuing operations, after share in JV & associates & before Non-Controlling Interest



Sales Volumes | Key Products



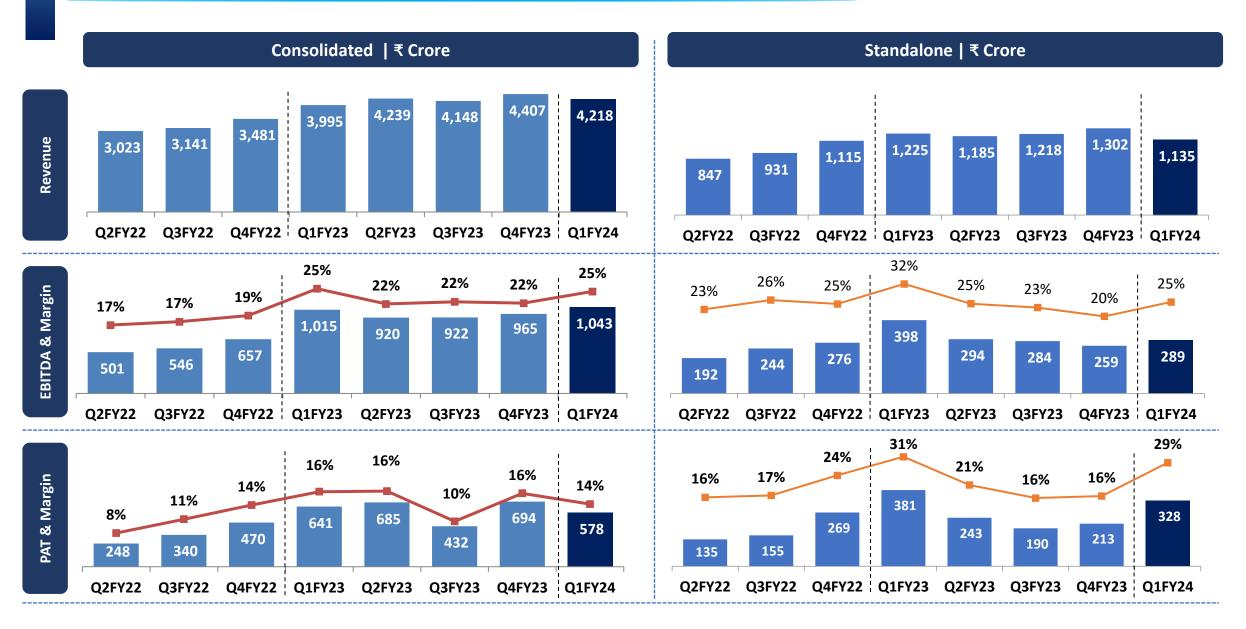
6

Unit wise Profit & Loss

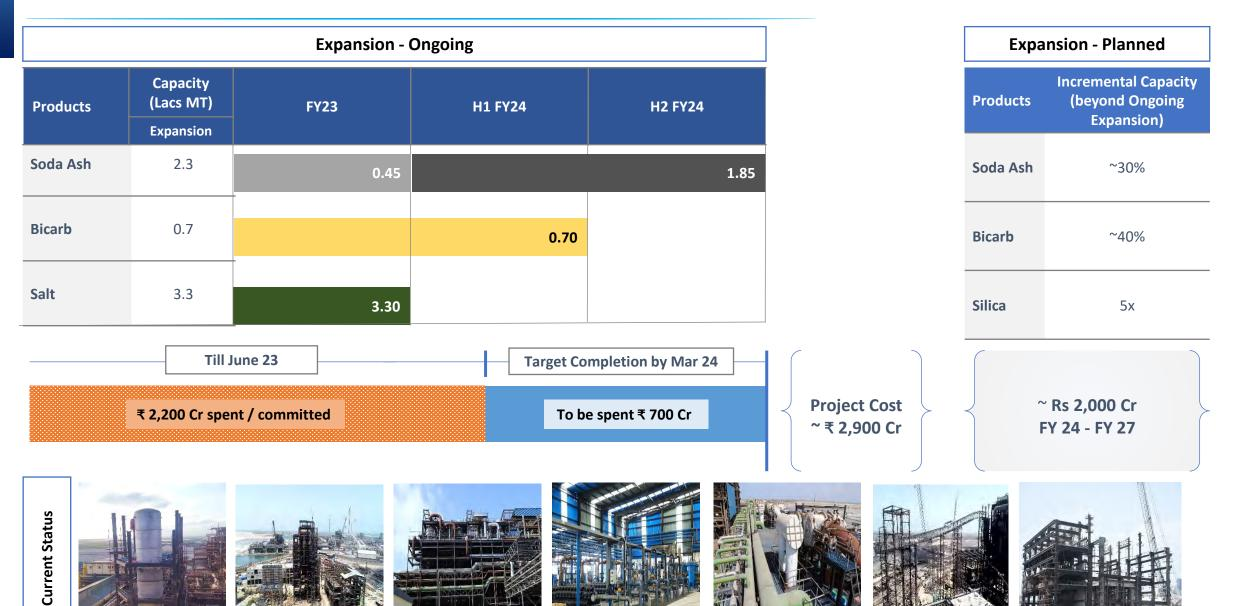
						S	tatem	ent of	Profit	and L	oss fo	r the q	Juarte	r ende	ed Jun	e 23								
Units Consolidated			TCL India				US			UK			Kenya				Rallis							
Rs Cr	Q1 FY24	Q4 FY23	Q1 FY23	Var Vs PY	Q1 FY24	Q4 FY23	Q1 FY23	Var Vs PY	Q1 FY24	Q4 FY23	Q1 FY23	Var Vs PY	Q1 FY24	Q4 FY23	Q1 FY23	Var Vs PY	Q1 FY24	Q4 FY23	Q1 FY23	Var Vs PY	Q1 FY24	Q4 FY23	Q1 FY23	Var Vs PY
Revenues	4,218	4,407	3,995	223	1,135	1,302	1,225	(90)	1,484	1,650	1,119	365	650	707	531	119	175	208	246	(71)	782	523	863	(81)
EBITDA	1,043	965	1,015	28	289	259	398	(109)	476	457	276	200	113	225	98	15	64	91	119	(55)	110	(65)	113	(3)
Share of JV income	9	13	29	(20)	-	-	-	-	-	-	-	-	-	-	-	-	-	-	-	-	-	-	-	-
PBT (after JV share)	749	686	797	(48)	406	249	495	(89)	347	313	159	188	40	147	49	(9)	61	86	111	(50)	85	(88)	91	(6)
PAT (before NCI)	578	694	641	(63)	328	213	381	(53)	292	290	141	151	40	200	49	(9)	41	78	111	(70)	63	(69)	67	(4)
PAT (after NCI)	523	711	593	(70)			-	-			- - - - - - -	- 				-			-				-	



Historical Financial Trends



Expansion Plan on track



9

Strategic Priorities



- Deliver consistent market and customer delivery performance through customer engagement
- Deliver capacity expansions on schedule Soda Ash, Bicarb & Salt expansion on stream by FY24
 - Continue focus on cost management



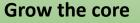
TCL

- Extend Portfolio offerings: New product introductions, plug portfolio gaps
- Strengthen Manufacturing: Invest in manufacturing and registrations



UK

- Maximize plant output & ensure customer demand is fully met
- Generate cash and repay debt
- Maximize volumes and ensure operating performance is in line with market dynamics
- Operational efficiencies and cost structure rationalization
- Manage energy cost pressures
- Sustain volume delivery to customers
- Kenya •
- Continuous cost focus
 - Generate cash



Generate cash and deleverage

Sustainability

		ESG init	iatives						
		Priorities	Focus Areas & Projects						
in the	ESG Focus	Sustainable & Ethical Impacts	ESG Action Report published with integrated report FY23						
. 652.	Climate Change	Absolute carbon emission reduction	 Biomass scaleup study underway Energy Efficiency projects under implementation. Energy audit being conducts Transition to renewable Hybrid Power being planned 						
	Circular Economy	Water Neutrality, zero solid waste and recycle	 Water harvesting and conservation projects on track Plastic waste recycling on track as per Extended Producer Responsibility (EPR compliance 						
	Biodiversity	Preserve Natural Capital, conservation & restoration of biodiversity	 Coral reef restoration Biodiversity reserve plantation Whale shark conservation 						
		Employee Safet	ty and Health						
Fire Staff Strategy Drill - Mith	apur	Mine safety - TCNA - US	Safety head visit - TCE - UK Monthly Mock Fire Drill – Magadi Site						
			TATA CHEMICALS MAGADI						



Awards and Recognitions

Innovation Centre bags 'Gold Standard Award' at the 4th CII National EHS Circle Competition 2023



The CII National EHS Circle Award for "Best Case in Resource Management" is attributed to the 'Scrap to Art' project installed at IC Pune. This installation is a 19 feet monument built using several end-oflife R&D equipment. This award is a testimonial to our commitment to addressing the challenges of tomorrow with a focus on Green approaches for a Sustainable Future!



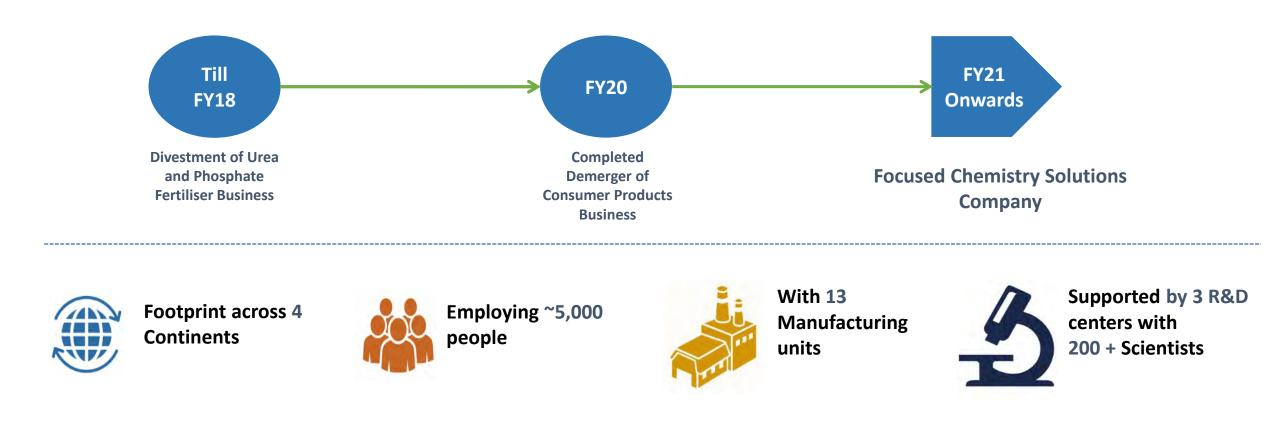
At the 7th Annual Treasury Management India Summit & Awards conducted by Inventicon business Intelligence, we had winners in the following category: Treasury leader of the year - Deepak Singhania representing Tata Chemicals Treasury Tech Innovation Initiative of the Year - Vijay Furia, representing Rallis India

Tata Chemicals - Background

Annexure



Journey So far



Our Facilities | India Operations

	India	India	Rallis India Limited ¹
Major Products	Soda ash, Bicarb, Salt, Marine chemicals and Cement	Prebiotics Specialty silica	Crop Care, Crop Protection and Seeds (herbicides, fungicides and insecticides, etc)
Installed Capacity *	Soda Ash: 1,091,000 MTPA Bicarb: 150,000 MTPA Salt: 1,600,000 MTPA	Prebiotic: 5,000 MTPA Specialty silica:10,000 MTPA	
Location	Gujarat	Andhra Pradesh and Tamil Nadu	Maharashtra and Gujarat



* Includes capex investments underway ¹TCL holds 50.06% Stake in Rallis India Limited as on 30 June 2023

Our Facilities | International Operations

	US	UK	Kenya
Major Products	Soda Ash	Soda Ash, Bicarb, Salt	Soda Ash
Installed Capacity*	2,540,000 MTPA	Soda Ash: 400,000 MTPA Bicarb: 130,000 MTPA Salt: 430,000 MTPA	350,000 MTPA
Location	Wyoming, US	Lostock & Winnington, Middlewich, UK	Magadi, Kenya







Our Facilities | R&D Facilities



- 200+ Technically skilled Scientists in R&D
- 3 State-of-the-art innovation Centers
- Intellectual property |200 patents filed; 133 granted

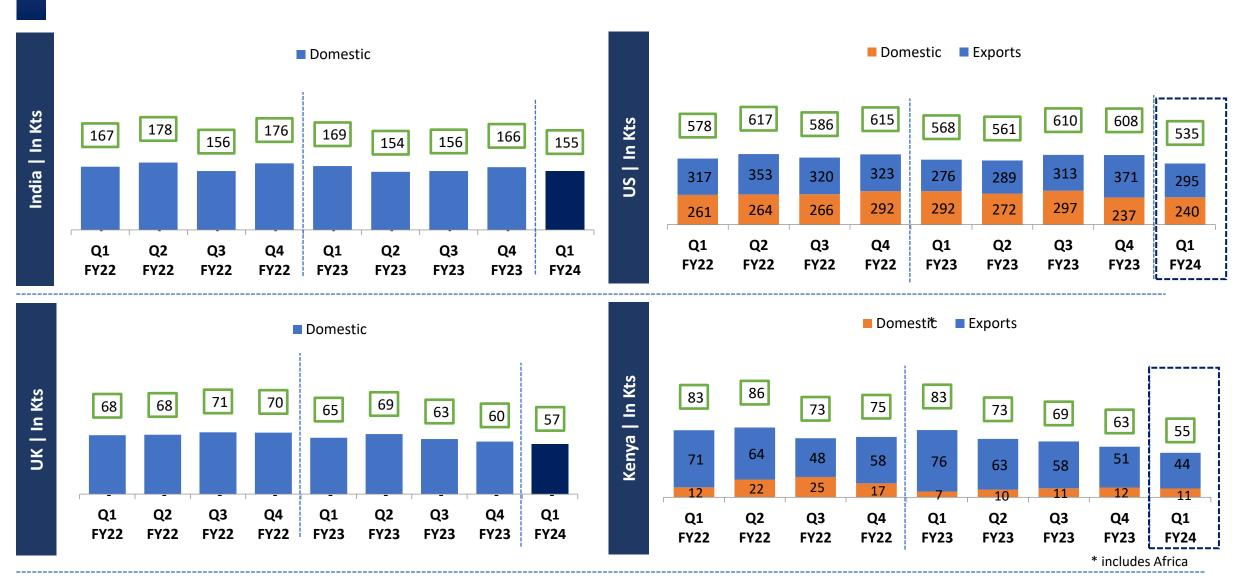


TATA

TATA CHEMICALS



Soda Ash Sales Volume Trends



Thank You

For any queries please contact below :

Sriram Srinivasan

ssriram@tatachemicals.com

Damini Jhunjhunwala

djhunjhunwala@tatachemicals.com

Gavin Desa

gavin@cdr-india.com

Suraj Digawalekar

suraj@cdr-india.com



Chemistry of Resilience